


Hotán® finest acoustic panels

Hotán® finest acoustic panels are available in untreated oak, ash, walnut and smoked oak. Other wood species are available on request.



The acoustic panels are delivered in pre-built modules, which makes it simple and easy to mount them in the ceiling or on the wall. If you need to integrate electricity, lighting or ventilation in the panels, we recommend that you get professionals to help you with the adjustments.

Standard size: 2400 x 600 mm and 3000 x 600mm x 20mm

On request: 3600 x 600mm x 20mm





Facts

Hotán® finest acoustic panels consists of a 9 mm black PET Polyester nonwoven fabric on which 27x11 mm strips are mounted in throughcolored black MDF veneered with real wood veneer. The strips are spaced 13 mm apart.

Info:

Dimensions: 2400x600x20 mm

3000x600x20 mm

Properties of real wood veneer:

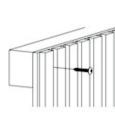
Real wood veneer can vary in color, grain structure and appearance from batch to batch.




Assembly

Hotán® finest acoustic panels can be used on ceilings as well as walls. It is recommended to mount the panels on 45 mm thick joists with a mutual distance of max. 600 mm. However, the panels can also be mounted directly to the wall. The screws are placed between the strips through the non-woven fabric. For fastening, a minimum of 15 flat head screws should be used per panel.

Screw size: at least Ø3.5x35 mm





Method

The determination of the sound absorption is based on measurements of the change of reverberation times, measured in a highly reverberant room with and without the test specimens placed in this room. Measurements are made in 1/3-octave levelsfrom 50 Hz to 10 kHz, with a usable range between 100 Hz to 5000 Hz. Results are given in 1/3 and 1/1octave levels, and frequency weighted single values are calculated.

The calculation of absorption coefficient is $\alpha_s = \frac{55,3 \cdot V}{c \cdot S} \cdot \left(\frac{1}{T_2} - \frac{1}{T_1}\right) - \frac{4V}{S} \cdot \left(m_2 - m_1\right)$

lphas is the absorbtion coefficient at given frequency band, V is Volume of test room $[m^3]$, c is speed of sound [m/s], S is surface area of test room $[m^2]$, T1 and T2 is measured reverberation time [sec], T1 with test object, T2 empty room, and m is damping coefficient of air when measuring with and without test object.

The damping coefficient is given as imperical values in standard DS/ISO 9613-1:1993. By aiming for same thermal conditions of air temperature and humidity, the damping coefficients cancel out. If this condition has notbeen possible an estimated correction may be added, which normally is very small and only relevant for the highest frequencies.



Sierra Forest Products www.sierrafp.com

Rochester Chicago Denver Salt Lake City Idaho Falls St. George Coeur d'Alene Seattle Portland Los Angeles

sales_chicago@sierrafp.com sales_denver@sierrafp.com sales_saltlakecity@sierrafp.com sales_idahofalls@sierrafp.com sales_stgeorge@sierrafp.com sales_coeurdalene@sierrafp.com sales_seattle@sierrafp.com sales_portland@sierrafp.com 1800 548 3975 sales_losangeles@sierrafp.com

